



Single 10/100 BASE-TX Filtered Connector MODEL NO. : RJLD-043PA1

Feature :

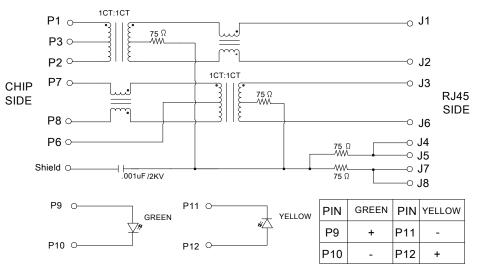
- O RoHS Compliant
- O Fully shielded magnetic protect data from internally generated digital noise
- O Reduces the overall length of the signal path for improved common mode performance
- O Implements full common mode termination scheme with used and unused twisted pairs
- Meets IEEE802.3 Baseline Wander Compensation specification
- O Integrates high voltage capacitor to chassis ground
- Supports all major transceivers with matched turns ration and complete integration of specified termination
- O Design for 100base-tx transmission over UTP-5 cable
- \bigcirc Operating TEMP. range: -40°C to +85°C
- ◎ Storage TEMP. range: -40°C to + 85°C
- ◎ Primary OCL inductance: 350µH MIN. at 100KHz/0.1Vrms with 8mA DC bias
- O With the LED lamp.

Specifications:

Typical Performance Characteristics @25°C

Insertion Loss	Return Loss				Common		Cross talk	CMRR	Isolation	
MHz	MHz				Mode R	ejection	MHz	MHz	Voltage	
(dB MAX)	(dB Min @100Ω)			MHz (d	B MIN)	(dB MIN)	(dB MIN)	(Vrms)		
1~100	1~30	30~60	60~80	80~100	1~100	150	1~100	1~100	1500	
-1.0	-18	-16	-12	-10	-30	-20	-30	-30	1300	

Schematic:

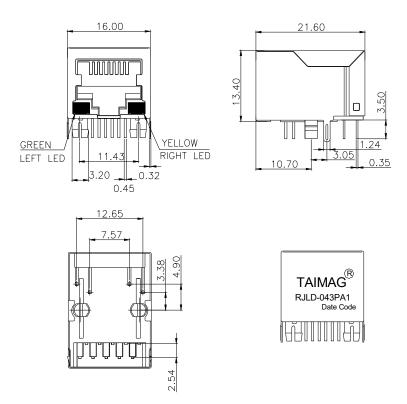




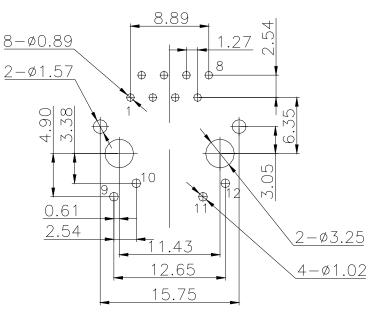


MODEL NO. : RJLD-043PA1

Dimension & Marking: mm;TOLERANCE:±0.25 (unless otherwise specified)



PCB Layout: mm;TOLERANCE:±0.10



Suggested PCB Layout(Top View)



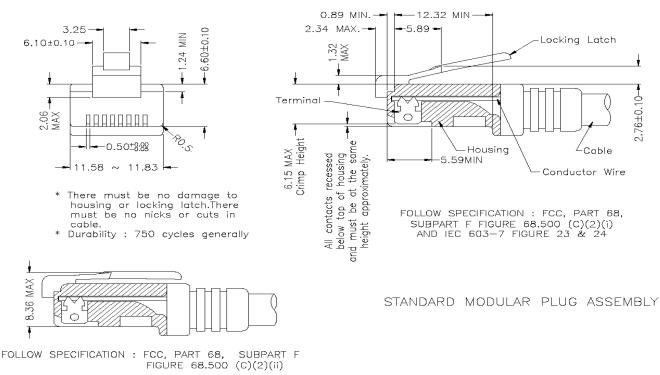


MODEL NO. : RJLD-043PA1 Material :

- Connector Material : Housing : PBT Black UL94V-0 Input Terminal : Brass (C2680) Metal shielding:Copper alloy with Nickel plated(C2680) Contact : Phosphor Bronze (C5210), Gold plated on contact area 6u"
- 2. Pin not electrically connected maybe omitted see electrical drawing for omitted pins
- 3. RJ45 cavities conform to FCC rules and regulation PART 68
- 4. The part is recommended for wave soldering process peak soldering temperature is 260°C max , 10S max
- 5. LED:

LED Specification							
Standard LED	Wavelength	Forward V (max)	TYP				
Green	565nm	2.4V	2.2V				
Yellow	590nm	2.5V	2.1V				

RJ PLUG Specificaiton :



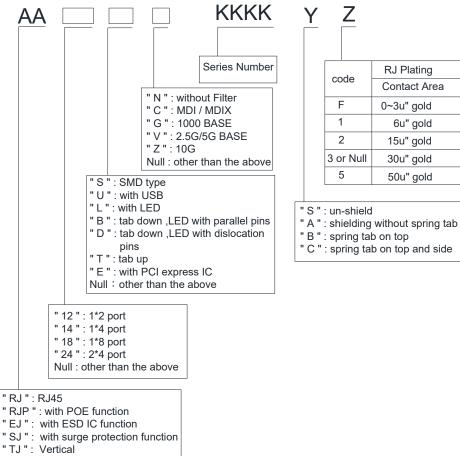




MODEL NO. : RJLD-043PA1 Packing:

- 1. Package : 120 pcs / tray
- 2. Carton: 960 pcs / 8 trays

Order Information:



RJ Plating
Contact Area
0~3u" gold
6u" gold
15u" gold
30u" gold
50u" gold

" B " : spring tab on top

" C " : spring tab on top and side